

Panel 4

**BSM Examination:** 

The methodology for evaluating the results of Participant's examination

**7<sup>th</sup> IOSCO AMCC Training Seminar** 

Tokyo, April 2014

Visit BSM website

www.bsm-autorregulacao.com.br







#### **BSM Examination**



- Types of Examination
  - Routine examination ("Operational Examination")
    - ✓ Process, Internal Control and IT infrastructure environment
  - Pre-operational examination
  - Cause examination
    - ✓ To verify specific itens
  - Off-site examination
    - ✓ By indicators
  - DMA examination

#### **BSM Routine Examination Process**



1. Program / preparation

2. Open

3. On-site examination

+ ± 6 weeks ⊢

4. Review

5. Final Report

6. Results and Actions

#### **BSM Routine Examination - Scope**



- 16 Macro-process
  - Suitability
  - Record of clients/investors
  - Execution of orders
  - Settlement of transactions
  - Custody of assets
  - Risk management
  - Anti-Money Laundering
  - Investor advisor
  - Investment Clubs(a type of collective investment scheme)

- Integrity
- Financial and equity requirements
- Information Technology
  - ✓ Information security
  - ✓ Business Continuity
  - ✓ Systems monitoring
  - ✓ Change management
  - ✓ Infrastructure support



# Participant's doubt: How am I in relation to the others Participants?

- To answer this question, the BSM created a <u>methodology to rank the results</u> of the Participant's examinations
- This mechanism enables comparative analysis of the examination results (participant with his own past and participant vis-à-vis other participants)
- The Participants with high ranks have the <u>benefit of not being audited in follow one or two</u> <u>next programs</u> (the examination can be maintained if the participant requests)
- The standardized score obtained by the participant is intended only to improve controls and should not be used in advertising or for commercial purposes
- This methodology optimizes the BSM allocation of resources and at the same time generates a <u>positive incentive for participants to enhance their controls</u> seeking to receive the benefit
- From the point of view of the governance of the Participants, this mechanism works as an indicator of the progress of the internal control system. It also works as a mechanism for encouraging Participant's governance

### **Methodoloy Principles**



- Uniform criteria for all participants
- Comparative evaluation based on:
  - Norm and regulation compliance
  - Perfomance among other participants
  - Performance through the time (past and present examination)

### **Methodology Description**

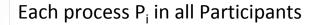


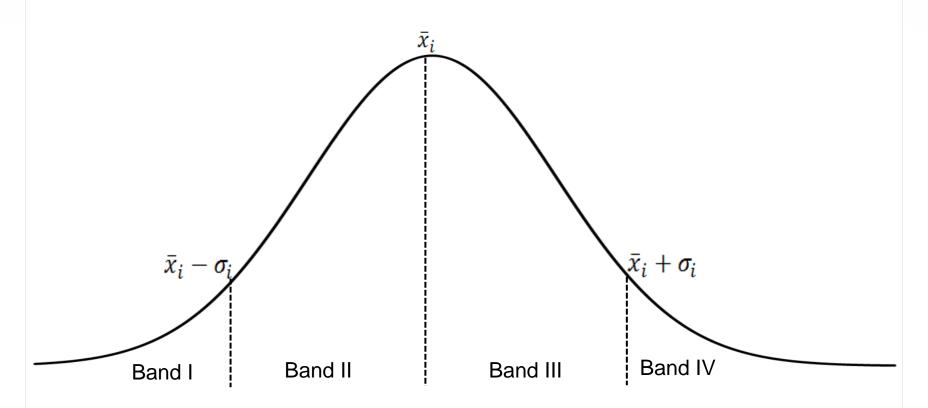
- Each participant has a final grade on each process (group of items)
- The final grade is formed by: "item grade = "grade" x "weight"
  - ✓ Grade: "0.5" to "5", based on number of non-compliance items
  - ✓ Weight: "0.5" to "5", based on criticality and gravity of the non-compliance
  - ✓ Final Grade = Sum of item grade
- Standardization of Participant Final Grade:
  - Calculate Average and Variance of each process
  - Divides all grades in 4 bands and attributes an exponential standard grade for each process (1,2,4 and 8)
  - Sum all the participant's process grade
  - Less Grade → Better ranking

## **Methodology Description**



## Standardization of the final grade



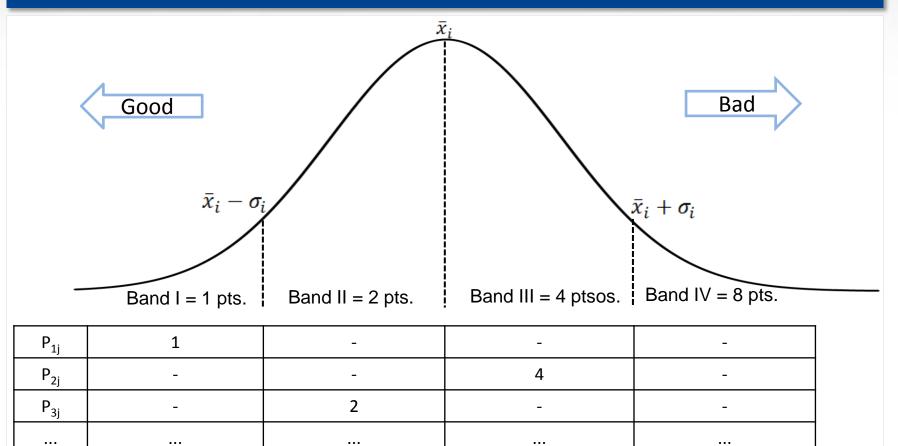


## **Methodology Description**

 $P_{1\underline{6j}}$ 



## Standardization of the final grade



Final Grade  $\sum_{i=1}^{16} P_{ij}$  Total Points in Participant j

Minimum:  $16 \times 1 = 16$  points

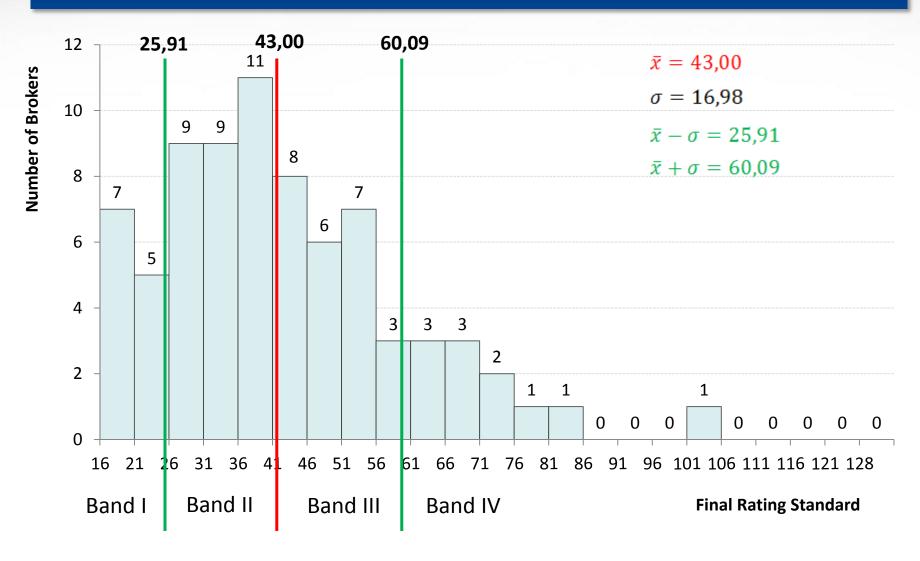
8

Maximum:  $16 \times 8 = 128$  points

## **Result Ranking Methodology Frequency Distribution**



### **Final Rating Standard Frequency Distribution**



## **BSM Routine Examination - Exemption Criteria**



Final Standard Grade in Band I
 and no grade process in Band IV



1 follow annual program exemption

All process in Band I



2 follow annual program exemption

Final Standard Grade in Band I
 and no Process in Band IV

 and Standard Grade in Band I at last examination




2 follow annual program exemption

#### **BSM Routine Examination – History**



- 2008 to 2012
  - 100 % of all Participants (78 brokers in 2012)
- 2013
  - BSM created a methodology to rank the results of the Participant's audits
  - 2013 (based on 2012 examination's results)
    - ✓ 12 participants were exempted for 1 year
  - 2014 (based on 2013 examination's results)
    - ✓ 3 participants were exempted for 1 year
    - ✓ 1 participant were exempted for 2 years







Visit BSM website

www.bsm-autorregulacao.com.br

Contact

Marcelo Deschamps D'Alvarenga

Head of Strategy and Analysis Department

(+55 11) 2565-4763

BSM BM&FBOVESPA MARKET SUPERVISION